


U.S. Commercial Service Chile

Chile Briefing for

Americas Business Forum – Creating Jobs through Exports

May 27, 2009

Mitch Larsen
Commercial Counselor
U.S. Embassy Santiago





Key Facts

- Nearly 2,800 miles long
- •Just 100 miles wide (average)
- Diverse climate and geography
- •Opposite seasons from the U.S.
- •Isolated by mountains, desert and sea
- •16.7 million population
- Principal city and capital Santiago





Brief History

• Spanish Colony 1541 – 1810

Allende/Marxists take power – 1970

• Military coup in 1973

Open economy begins to grow – 1974

• Structural changes - 1981





Economic Transformation

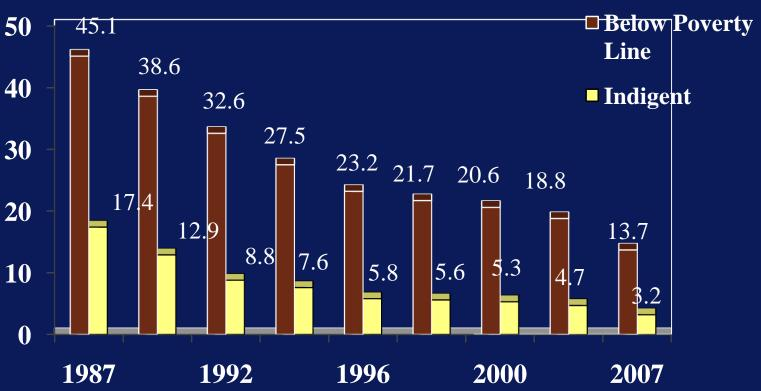
- "Chicago Boys" take charge in 1974
- Huge budget deficit eliminated
- State-owned firms privatized
- Tariffs slashed
- Foreign investment restrictions ended
- Economy begins to grow rapidly





Declining Poverty Rates

(as a percent of population)



Source: Mideplan, Biannual CASEN Study, 2007

Note: Indigence is defined as having income inadequate for a basket of goods sufficient to support a family of 4. Poverty is defined as income less than 2x the value of the same basket.



Chile: Leader in Free Trade

Australia 2009

Peru 2009

FTAs:

Japan

Canada 1997 CEAs:

Mexico 1998 Bolivia 1993

Central America 1999 Venezuela 1994

European Union 2003 Colombia 1994

South Korea 2004 - 1994

Ecuador 1995

United States 2004 Mercosur 1996

P4 2005 India 2006

China 2006 India 2006

2007

P4 (now TPP) = New Zealand, Singapore, Brunei and Chile



U.S. Companies Invest in Chile

- Wal-Mart placed a big bet on Chile in late 2008
 - The major shareholder in D&S, one of the country's largest retail chains
- AES Corporation owns AES Gener
 - Largest thermal generator and second largest generator of electricity in Chile
 - Constructing 4 new generation facilities in Chile
- Freeport-McMoRan Copper & Gold
 - >51% interest in Chile's El Abra mine
 - >80% interest in several other mining operations around Candelaria
- Investments like these and others tend to inspire even more confidence in the Chilean economy



Our Free Trade Agreement

Effective January 2004



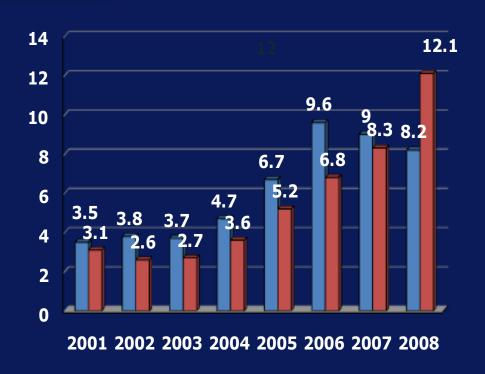
- 95% + of bilateral trade in goods duty-free
- 75% + of U.S. farm goods duty-free by 2008
- Stronger protection of intellectual property rights (IPR)
- Open and fair government procurement (<u>www.chilecompras.cl</u>)
- Commitments on labor rights and environmental protection
- Phases out all tariffs within 12 years (by 2016)
- U.S. market share was up to 21% in 2008; under 15% in 2003

Visit our *U.S. Exporters Guide to the US – Chile FTA* at http://www.buyusa.gov/chile/en/ftaguide.html



U.S.-Chile Trade in Merchandise/Goods

(In US\$ Billions)



- Imports from Chile
- **Exports to Chile**



Growth Sectors / Best Prospects for U.S. Exports

- Construction
- Electric Power Equipment
- Medical Equipment & Healthcare
- Computer Hardware / Software & Services
- Food Processing & Packaging Equipment
- Environmental Technologies & Services



Growth Sectors / Best Prospects for U.S. Exports (continued)

- Mining Equipment
- Security & Safety Equipment
- Telecommunications Equipment & Services
- Travel & Tourism
- Aviation / Defense



Recent / Upcoming Local Trade Events

- > Exponaval Valparaíso, Chile
- > PescaSur Concepción, Chile
 - > Americas Competitiveness Forum
 - > TradeOne Santiago, Chile
- > Expocorma Concepción, Chile
 - > FIDAE Santiago, Chile
 - Expomin Santiago, Chile

- **✓** December 2-5, 2008
- ✓ March 25-28, 2009
 - ✓ <u>September 27-29, 2009</u>
 - ✓ **November 4-6, 2009**
- ✓ November 11-14, 2009
 - ✓ *March 23-28, 2010*
 - ✓ April 15-18, 2010



We Can Help!

Visit <u>www.buyusa.gov</u> to locate your nearest U.S. Export Assistance Center and get information on our services.

- Counseling and Advocacy
- Finding International Partners
- Customized Market Research
- Trade Events

